

Club V1 App & HowDidIDo App

How to access the Members' Hub (Smartphone / Tablet)

You can access the hub by downloading and installing the Club V1 Systems dedicated app which is available for both Apple and Android devices.

Android Devices - Visit the Google Play Store and search for ClubV1 Members Hub

Apple iOS devices - Visit the App Store and search for ClubV1 Members Hub

Installation and Usage Guidelines

IMPORTANT: In order for the app to link you to all the features available, you must follow the instructions below ensuring that you use the same email address as the one the club has on record for you.

Once you have the ClubV1 Members Hub app installed and running, you should see Tantallon Golf Club under the Matched Clubs section. Touch the Club logo and then select the first line of your address, and touch Continue to proceed.

At this stage, if you already have an account with HowDidiDo (using the same email address), you can access the hub by touching the Club logo shown on the screen. If you have not previously registered with HowDidiDo, you will need to register an account with them using the same email address as previously.

If you have problems logging in, or wish the club to update your registered email address, please email the Match Secretary at matchsecretary@tantallonholfclub.co.uk

Club Systems - Video Guide to Registering on the Members Hub

In this short video, Club Systems' Account Manager Ashley Picken goes through the process of registering an account on the ClubV1 Members hub. You may find this helpful in following the registration process for the "ClubV1 Members Hub" and "HowDidIDo".


https://youtu.be/iObOeDs8T1A



Features of the Apps

Registering

Registering for the ClubV1 Members Hub/App is straight forward. First locate and download the ClubV1 Members Hub from the App Store or Google Play Store, click Passport Registration. The email address MUST be the same as that registered with the Club. Once you have verified via the emailed link you will be registered and can link to the Club



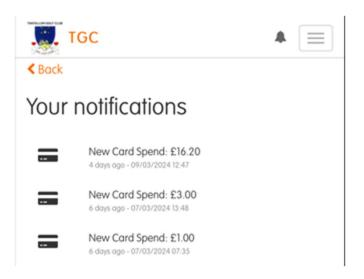
Logging In

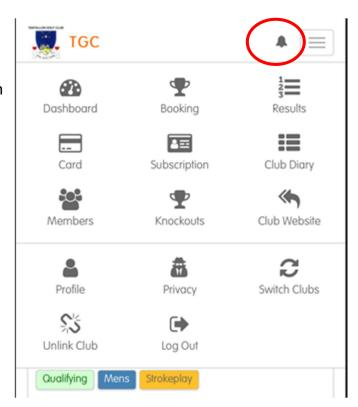
Once registered for the ClubV1 Members

Hub and for HowDidiDoyou will be asked to log in, by using the Passport Log In Button.

Notifications

To view the latest notifications, click the notification symbol as highlighted.





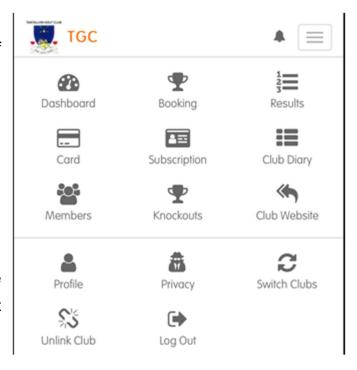


The Menu Button

Selecting the menu button (three lines) at the top of the ClubV1 Members Hub displays a range of options. Some of these options are visible on the Dashboard.

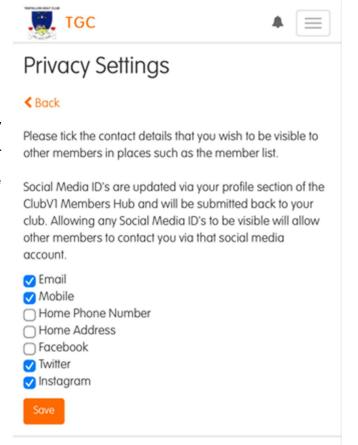
Managing Your Profile

One of the options under Menu is "Profile" –from here the Member can add a picture and update their contact details which in turn updates the same details within ClubV1



Your Privacy

Members have complete control over whether they wish for their information to be visible to other Members. This can be found next to Profile within the "3 line" menu.



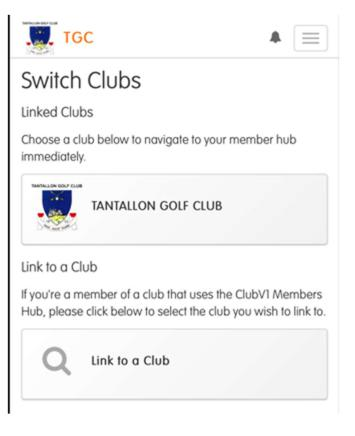
Contact | Privacy | Terms and Conditions | Support ©2024 - Club Systems International Ltd.



Switching Clubs

In instances where a Member is a Member of two Clubs using the ClubV1 Members Hub, they have the option to switch between Clubs.

Through the menu and "Switch Clubs"



Todays Golf: Viewing and Entering Competitions

To enter a competition click

"View Competitions in Progress"

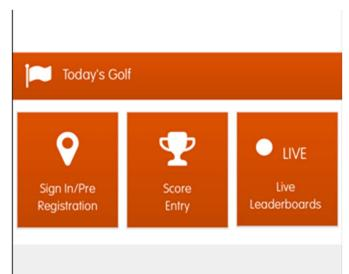
under "Today's Golf"

Todays Golf: Entering Scores

To enter a score, navigate to this HowDidiDo page by clicking Today's Golf in the Club V1 Members Hub then clicking "Score Entry".

Select a Marker then add each gross score by hole before signing and submitting.







Latest Competitions

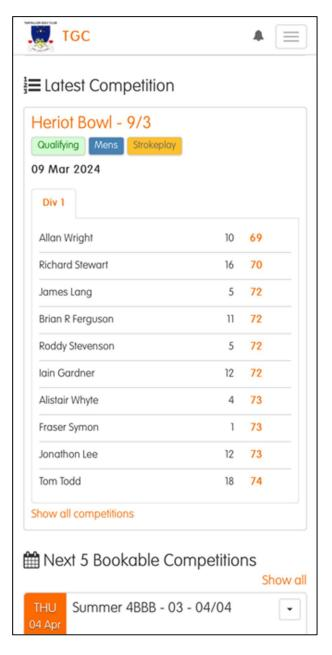
The results of the most recent competition are displayed on the dashboard.

Clicking "Show all competitions" will navigate to all competition results, which can be filtered by gender.

Results

From the Menu Button, selecting Results will display all results; you can filter this by gender and clicking each competition will display the results of that competition









Booking: Competition & Casual Booking

From the Menu Button, selecting Booking will take you to your Upcoming Bookings, Bookable Competitions.

Next 5 Bookable Competitions

Your next 5 bookable competitions are displayed on the dashboard (see above). Clicking the dropdown arrow next to each allows you to see the reservation on the Tee Sheet.

Your Next 5 Bookings

Hitting 'Show all' shows upcoming bookings and bookable competitions





Club Buttons: Other

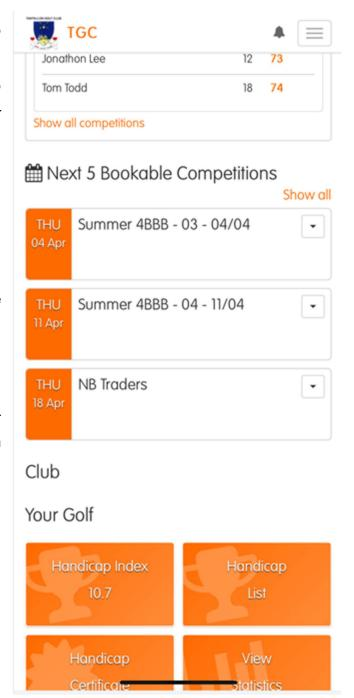
The other buttons can be personalised by the Club to give you access to information that is important. An example being giving information about Club Sponsors, or perhaps a link to the R&A website for the Rules of Golf

Your Golf

Your Golf allows you to view your golfing statistics, download a Handicap Certificate and view the Handicap List for your Club.

Your Account: Membership

Seeing your Subscription balance and payments – in the future you may be being able to pay through the ClubV1 Members Hub.

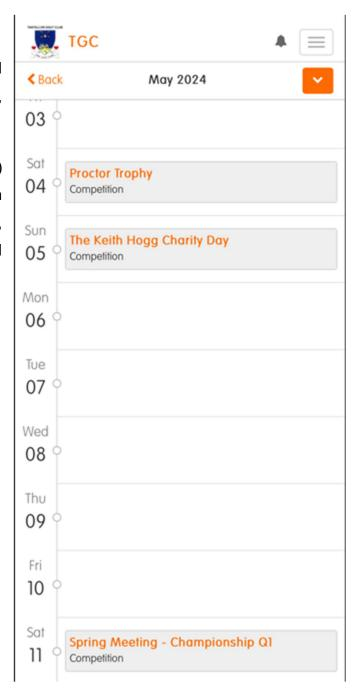




Club Diary

From the Menu Button, selecting Club Diary will display all Club events including Social Functions, Competitions and Team Matches.

Subscribing to the Diary (at the top of this page) will enable the user to create a live link between their device calendar and the ClubV1 diary, thereby any additions, changes or deletions will reflect in the user's device calendar

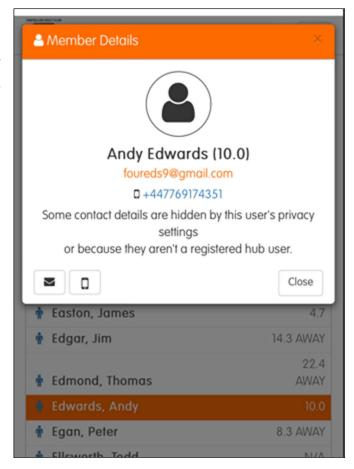




Viewing & Contacting Members

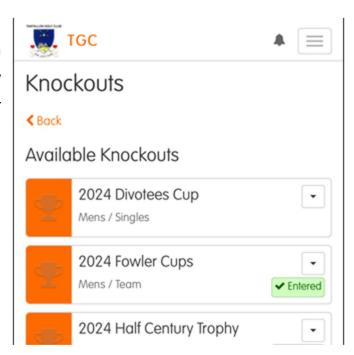
From the Menu Button, selecting Members will display the Members Directory; each Member is in complete control of the visibility of their details.

From a smart phone, clicking any of the links within the Member Details window will enable you to call or email the Member.



Knockout Competitions

Through the Knockouts Section, Members can enter available Knockout Competitions, view the draw, contact their opponents and enter results





Quick Instructions

Booking a medal tee time on HowDidiDo

- a) Log in to your HowDidiDo account.
- b) Click on the 'Booking' tab.
- c) Click on 'book now' tab.
- d) Select the competition
- e) Enter by clicking on 'Add Booking' in any available time zone shown.

Entering a score on HowDidiDo

- a) Login to 'Howdidido' via downloaded app or at howdidido.com
- b) From the menu, select 'Today's Golf'
- c) Click on 'Score Entry'
- d) Click on 'Enter Scores'
- e) Confirm your marker then click on 'Next'
- f) Confirm your handicap index if you have one by clicking 'Confirm'
- g) Enter your score's h. Confirm your score's and click on 'Finish'